

Raffar Technology Corp.

RT7921

4-channel RGBW LED driver IC with 8-bit PWM and 4-bit current-gain function

2020/01

Version: 0.3 (Preliminary)



Description

RT7921 is a 4-channel LED driver with 8 bits PWM linear control and additional 4 bits current-gain function for white-balance modulation. The RT7921 uses a single communication wire to identify LED PWM signal and in total 48 bits RGBW display. This is a very simple and cost effective for any LED system design.

The LED PWM output controlled by duty ratio which depends on the 48 bits data each for RGBW outputs. All chips will latch new data when DIN port received the latch signal (>50us low-level signal)

Features

- Operating supply voltage: $4.2 \text{ V} \sim 5.5 \text{ V}$
- Constant current output: 18 mA (typ.)
- Max. output voltage: 17 V
- 8 bits PWM control with 256 steps grayscale for each RGBW output
- 4 bits current-gain function with 16 levels for each RGBW output
- Clock frequency: 800kbps
- Single wire signal control

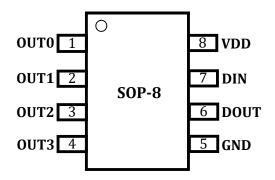
Application

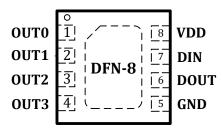
Indoor/ Outdoor LED video display Full color LED light strip LED decorative lighting

Purchase Information

No.	Part No.	Package	
1	RT7921SP	SOP8	
2	RT7921BD	Bare Die	
3	RT7921DN	DFN8 2x2mm	

Pin Assignment



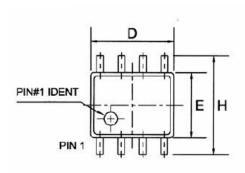


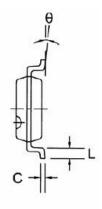
Pin No.	Pin Name	Description	
1	OUT0	Current output	
2	OUT1	Current output	
3	OUT2	Current output	
4	OUT3	Current output	
5	GND	Ground terminal	
6	DOUT	Serial data output	
7	DIN	Serial data input	
8	VDD	Supply voltage	

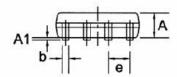


Package Outline Dimension

SOP8 Dimension



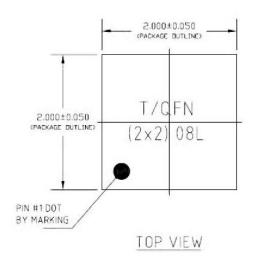


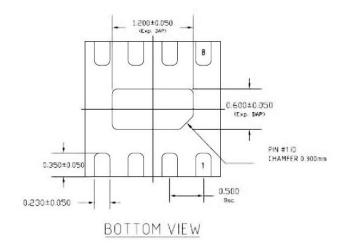


Carrala a l	Millimeters (mm)		Inches (in)	
Symbol	Min.	Max.	Min.	Max.
A	1.3	1.7	0.051	0.067
A1	0.06	0.26	0.002	0.010
b	0.30	0.55	0.012	0.022
С	0.15	0.35	0.006	0.014
D	4.72	5.12	0.186	0.202
Е	3.75	4.15	0.148	0.163
e	1.27		0.05	
Н	5.7	6.45	0.224	0.254
L	0.45	0.85	0.018	0.033
θ	0°	8°	0°	8°

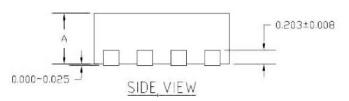


DFN8 Dimension





NOTE: All dimensions are in mm unless otherwise specified.



Complete 1	Millimeters (mm)			
Symbol	Min.	Nom.	Max.	
A	0.7	0.75	0.8	

Note

The contents of this document are provided in connection with Raffar Technology Corporation products. Raffar reserve the right to make corrections, modifications, improvements, and other changes to the specifications and product descriptions at any time without notice.

Raffar products are not authorized, designed of intended for use in military/ aerospace/ automotive/ atomic energy control instruments applications or environment, or for other applications intended to support or sustains life. Raffar customer using and selling these products for use in such applications do so at their own risk. Raffar will not be responsible for any failure to meet such requirements.